

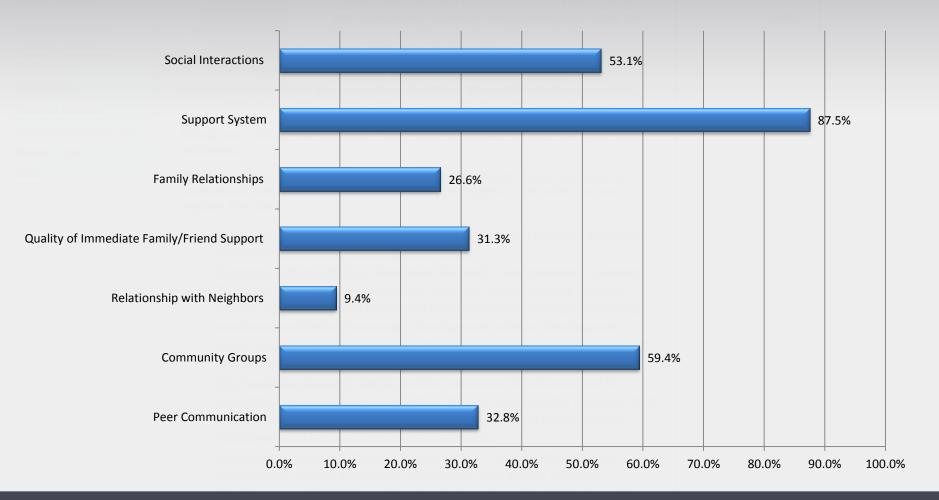
New Jersey Protective Factor Survey





Social Connections Protective Factor

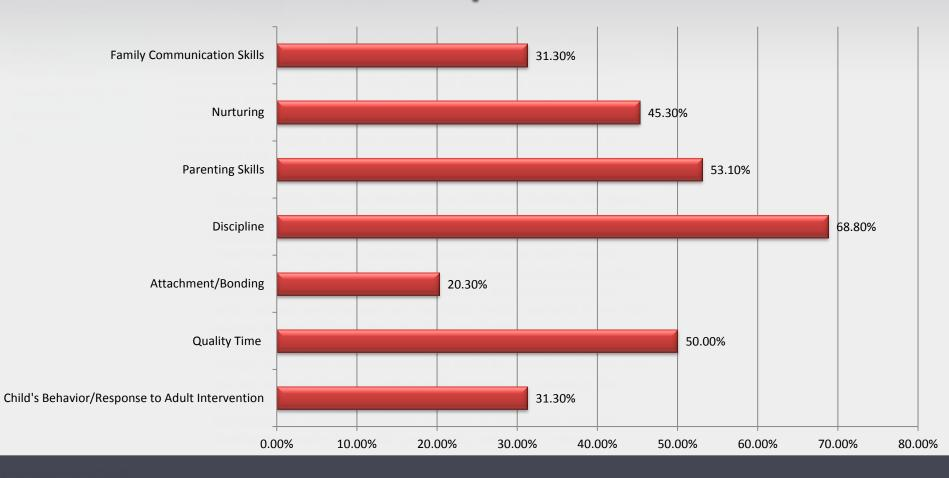
64 Responses





Knowledge of Parenting and Child Development Protective Factor

64 Responses





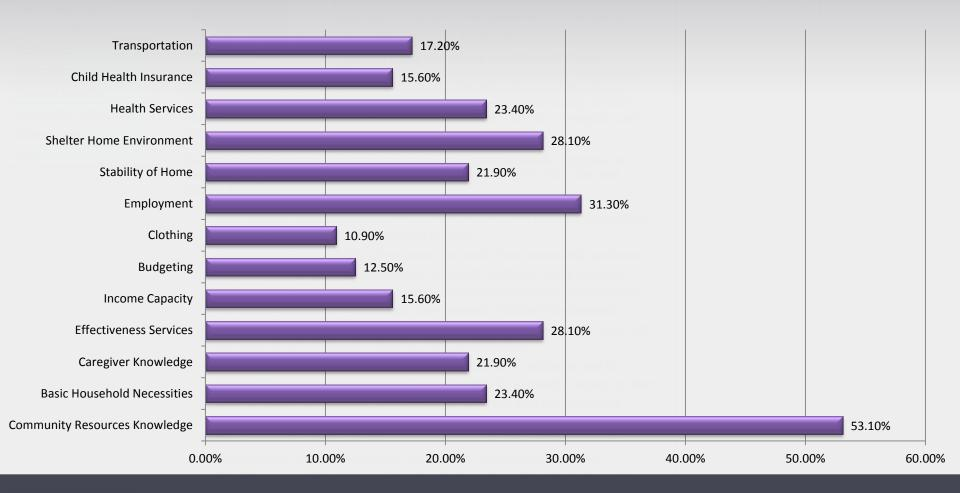
Children's Social Emotional Development Protective Factor

64 Responses 36.50% Appropriate Development Nutrition 31.70% **Risk of Emotional & Sexual Abuse** 38.10% 38.10% Supervision Child Care 28.60% **Peer Relationships** 27.00% Children's Communication 49.20% 52.40% **Behavior Skills** 0.00% 10.00% 20.00% 30.00% 40.00% 50.00% 60.00%



Concrete Support in Times of Need Protective Factor

64 Responses





Parental Resilience Protective Factor

64 Responses

